### **Preparedness survey of Albertans** 2024 | Government of Alberta

This annual survey measures individual Albertans' preparedness knowledge and actions. The Government of Alberta's <u>Be Prepared Program</u> is available to support communities in their efforts to encourage resilience at the local level.

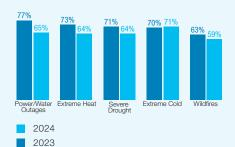
Feel unprepared







### Top 5 hazards of concern in Alberta



Self-reliance continues to be the leading motivator for preparedness action in Alberta, closely followed by the desire to protect loved ones.

1,535

Adults

## Reasons for not being prepared continue to be:

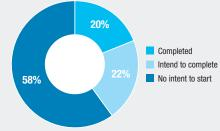
- Need more information
- Lack of money
- Perceiving risk as low

# Those who may need more support to prepare:



### Mitigation at home

Top barriers to home improvements continue to be lack of money followed by perceiving risk as low.





\*Actions individuals can take to reduce their risk.

Ο

Start a

29% have

discussed

Insurance

**conversation** 

preparedness with their network

1 pt



Know the risks 34% have learned about the risks in their community



#### Loved ones' plans 19% know

emergency procedures at loved ones' facilities



#### **Build a kit** 27% have an emergency kit





Get informed 60% proactively seek emergency messaging



Make a plan 24% have a household plan



**Emergency** 

**40%** have an

emergency fund

1 pt

▲

fund



Community connections 23% have a community support

system

**44%** have adequate insurance

11 pts



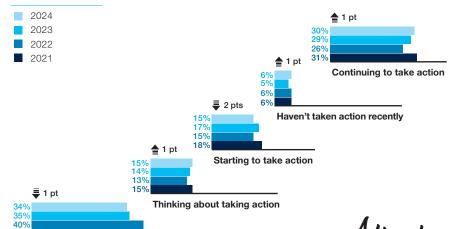
Home mitigation 20% have made improvements to protect their

43% have enough supplies to shelter in place property 20% have improver to protec

1 pt

▲

Measuring preparedness actions year over year



Not thinking about taking action



**95%** of households have access to a vehicle

**5%** of households do not have access to a vehicle and would require a ride from family/friends/neighbours or government assistance

#### All percentages are rounded off

All findicate percentage point change from 2023

DECEMBER 2024

